VEX240 VEX240

VEX200 is an energy-efficient air handling unit with rotary heat exchanger and ALC[™] technology, which ensures the best indoor air quality without compromise.



PRODUCT BENEFITS

- Available as indoor and outdoor model
- Optimal air quality and thermal comfort
- Very low noise level

REGLEMENTATIONS AND COMPLIANCES Eurovent Certification no. : 10.12.505

Principles of operation

The VEX 200 brings fresh, filtered air into the building and recovers heat from exhaust air using its high-efficiency heat exchanger. The incoming air can be heated and/or cooled using a comprehensive range of coils.

Product description

VEX200 is a range of energy-friendly air handling units with rotary heat exchangers and EC motors. You can choose between two rotor types, standard and high efficiency. Choose ALC[™] when you want to ensure a good indoor climate. ALC[™] allows you to transfer humidity while eliminating recirculation of particles, aerosols, viruses, etc. The many versions of the VEX200 range permit a high level of flexibility in installation and location as you can choose spigot location in the units end, top and bottom.

The units are delivered with integrated control systems, that are accessed via the connection box on the front of the air handling unit.

VEX200 air handling units are supplied either as a complete air handling units (VEX240-250) or sectional units (VEX260--280).

Fields of application

New, Refurbishment, Non-residential buildings

Installation

- equipment rooms / terraces,
- indoors / outdoors,
- in-line duct connection or choice of two vertical fixings,
- connection via circular or rectangular fixings, depending on model,
- choice of left or right side for equipment fittings.



VEX240 VEX240

Main characteristics

• The ALCTM (Automatic Leakage Control) option is the patented solution that prevents the propagation of viruses by air handling units equipped with rotary heat exchangers. It measures, checks and constantly adjusts the pressure difference between supply and return airflows to ensure that no stale air comes into contact with the clean air produced by the unit.

- Monoblock or multi-block units depending on the model.
- Self-supporting construction with dual-wall panels.
- External finish in Aluzinc AZ185: class 4 anti-corrosion performance.
- 49 mm mineral wool insulation (class A1 as per DIN4102), 65 kg/m³ density.
- EN 1886 values: D2, L2/L2, T2, TB3, F8, F9
- Configurable connections.
- EC motor and Exstream high-performance backward curve impeller,
- Easy to access and maintain: components mounted on slides, adjustment accessible via a specific central hatch.
- 2 choices of efficiency on rotary exchanger (Eurovent AARE) with optional drain zone to preserve indoor air quality.
- 4 choices of exchanger types on request:
- standard aluminium exchanger,
- hygroscopic,
- sorption: ideal for hot and humid climates,
- epoxy: ideal for corrosive atmospheres (saline).

• Choice of filters to guarantee air quality: flat filters or M5 bag filters (ePM10 50%) and F7 (ePM1 65%) - consult us for other types of filters and pre-filters.

- Built-in switch
- EXact2 controller:
- constant speed,
- multi-speed,
- constant pressure,
- 0-10 V.
- Configuration & monitoring via:
- wired remote control,
- option: Webserver and BMS communication via Modbus RTU / RS485, BACnet MSTP / BACnet IP protocols,
- option: Webserver and BMS communication via a gateway supplied to Modbus TCP-IP or LON protocols.

VEX240 VEX240

Supplementary characteristics

- Flexible connection to duct system with automatic leakage control (ALC[™]):
- Horizontal, top and bottom
- Compact design for small rooms available as a unit or optionally as a SPLIT unit

Accessories

VEX240, supplement for ODV2400DClosing damper, Ø315LS31524Closing damper, Ø315 ODLS31524ODClosing damper with spring-return, Ø315 OMLSR31524ODBase for VEX240MSVEX240HModbus communications module for analogue and digital inputs and outputsMIOManual override timer buttonTIMERBUTTONManual override to comfort mode excl. MIO - incl. cableTIMERBUTTON2Motion sensor for override at comfort level (MIO)PIRB-ASMotion sensor for override at comfort level (Modbus)MIOTSNOOMTemperature sensor for duct incl. modbus communications moduleMIOTSNOOMCO2 sensor - room (MIO)MIOC2ROOMCO2 sensor duct (MIO)MIOC2ROOMRH sensor, room (MIO RH-ROOM)MIORHROOMTouch panel 3.5MHI2-350-TOUCHPressure sensor for constant pressure regulationMPTDUCT
Closing damper, Ø315 ODLS31524ODClosing damper with spring-return, Ø315 mmLSR31524Closing damper with spring-return ,Ø315 ODLSR31524ODBase for VEX240MSVEX240HModbus communications module for analogue and digital inputs and outputsMIOManual override timer buttonTIMERBUTTONManual override to comfort mode excl. MIO - incl. cableTIMERBUTTON2Motion sensor for override at comfort level (MIO)PIRB-ASMotion sensor for override at comfort level (Modbus)MIOPIRHW050X08002U0ULMIOTSROOMTemperature sensor for duct incl. modbus communications moduleMIOTSDUCTCO2 sensor – room (MIO)MIOC2020UTRH sensor, room (MIO RH-ROOM)MIORHROOMTouch panel 3.5MIU2-350-TOUCH
Closing damper with spring-return, Ø 315 mmLSR31524Closing damper with spring-return ,Ø315 ODLSR31524ODBase for VEX240MSVEX240HModbus communications module for analogue and digital inputs and outputsMIOManual override timer buttonTIMERBUTTONManual override to comfort mode excl. MIO - incl. cableTIMERBUTTON2Motion sensor for override at comfort level (MIO)PIRB-ASMotion sensor for override at comfort level (Modbus)MIOPIRHW050X08002U0ULMIOTSROOMTemperature sensor for duct incl. modbus communications moduleMIOTSDUCTCO2 sensor – room (MIO)MIOC2ROOMCO2 sensor for OVERTIDEMIOC2DUCTRH sensor, room (MIO RH-ROOM)MIORHROOMTouch panel 3.5MHI2-350-TOUCH
Closing damper with spring-return ,Ø315 ODLSR31524ODBase for VEX240MSVEX240HModbus communications module for analogue and digital inputs and outputsMIOManual override timer buttonTIMERBUTTONManual override to comfort mode excl. MIO - incl. cableTIMERBUTTON2Motion sensor for override at comfort level (MIO)PIRB-ASMotion sensor for override at comfort level (Mobus)MIOPIRHW050X08002U0ULMIOTSROOMTemperature sensor for duct incl. modbus communications moduleMIOTSDUCTCO2 sensor – room (MIO)MIOC02ROOMCO2 sensor duct (MIO)MIOC02DUCTRH sensor, room (MIO RH-ROOM)MIORHROOMTouch panel 3.5MII2-350-TOUCH
Base for VEX240MSVEX240HModbus communications module for analogue and digital inputs and outputsMIOManual override timer buttonTIMERBUTTONManual override to comfort mode excl. MIO - incl. cableTIMERBUTTON2Motion sensor for override at comfort level (MIO)PIRB-ASMotion sensor for override at comfort level (Modbus)MIOPIRHW050X08002U0ULMIOTSROOMTemperature sensor for duct incl. modbus communications moduleMIOTSDUCTCO2 sensor – room (MIO)MIOC02ROOMCO2 sensor duct (MIO)MIOC02DUCTRH sensor, room (MIO RH-ROOM)MIORHROOMTouch panel 3.5MII2-350-TOUCH
Modbus communications module for analogue and digital inputs and outputsMIOManual override timer buttonTIMERBUTTONManual override to comfort mode excl. MIO - incl. cableTIMERBUTTON2Motion sensor for override at comfort level (MIO)PIRB-ASMotion sensor for override at comfort level (Modbus)MIOPIRHW050X08002U0ULMIOTSROOMTemperature sensor for duct incl. modbus communications moduleMIOTSDUCTCO2 sensor – room (MIO)MIOC02ROOMCO2 sensor duct (MIO)MIOC02DUCTRH sensor, room (MIO RH-ROOM)MIORHROOMTouch panel 3.5MII2-350-TOUCH
Manual override timer buttonTIMERBUTTONManual override to comfort mode excl. MIO - incl. cableTIMERBUTTON2Motion sensor for override at comfort level (MIO)PIRB-ASMotion sensor for override at comfort level (Modbus)MIOPIRHW050X08002U0ULMIOTSROOMTemperature sensor for duct incl. modbus communications moduleMIOTSDUCTCO2 sensor - room (MIO)MIOC2ROOMCO2 sensor duct (MIO)MIOC2DUCTRH sensor, room (MIO RH-ROOM)MIORHROOMTouch panel 3.5MII2-350-TOUCH
Manual override to comfort mode excl. MIO - incl. cableTIMERBUTTON2Motion sensor for override at comfort level (MIO)PIRB-ASMotion sensor for override at comfort level (Modbus)MIOPIRHW050X08002U0ULMIOTSROOMTemperature sensor for duct incl. modbus communications moduleMIOTSDUCTCO2 sensor - room (MIO)MIOC02ROOMCO2 sensor duct (MIO)MIOC02DUCTRH sensor, room (MIO RH-ROOM)MIORHROOMTouch panel 3.5MHI2-350-TOUCH
Motion sensor for override at comfort level (MIO)PIRB-ASMotion sensor for override at comfort level (Modbus)MIOPIRHW050X08002U0ULMIOTSROOMTemperature sensor for duct incl. modbus communications moduleMIOTSDUCTCO2 sensor - room (MIO)MIOC02ROOMCO2 sensor duct (MIO)MIOC02DUCTRH sensor, room (MIO RH-ROOM)MIORHROOMTouch panel 3.5MII2-350-TOUCH
Motion sensor for override at comfort level (Modbus)MIOPIRHW050X08002U0ULMIOTSROOMTemperature sensor for duct incl. modbus communications moduleMIOTSDUCTC02 sensor - room (MIO)MIOC02ROOMC02 sensor duct (MIO)MIOC02DUCTRH sensor, room (MIO RH-ROOM)MIORHROOMTouch panel 3.5MII2-350-TOUCH
HW050X08002U0ULMIOTSROOMTemperature sensor for duct incl. modbus communications moduleMIOTSDUCTCO2 sensor - room (MIO)MIOC02ROOMCO2 sensor duct (MIO)MIOC02DUCTRH sensor, room (MIO RH-ROOM)MIORHROOMTouch panel 3.5MII2-350-TOUCH
Temperature sensor for duct incl. modbus communications module MIOTSDUCT CO2 sensor - room (MIO) MIOCO2ROOM CO2 sensor duct (MIO) MIOCO2DUCT RH sensor, room (MIO RH-ROOM) MIORHROOM Touch panel 3.5 MHI2-350-TOUCH
CO2 sensor - room (MIO)MIOCO2ROOMCO2 sensor duct (MIO)MIOCO2DUCTRH sensor, room (MIO RH-ROOM)MIORHROOMTouch panel 3.5MHI2-350-TOUCH
CO2 sensor duct (MIO) MIOCO2DUCT RH sensor, room (MIO RH-ROOM) MIORHROOM Touch panel 3.5 MHI2-350-TOUCH
RH sensor, room (MIO RH-ROOM) MIORHROOM Touch panel 3.5 MHI2-350-TOUCH
Touch panel 3.5 MHI2-350-TOUCH
Pressure sensor for constant pressure regulation MPTDLICT
Wir Doch
Motion sensor - digital - excl. MIO PIR
CO2 room sensor analogue 0–10 V (can be reprogrammed) CO2ROOM
CO2 room sensor analogue 0–10 V RCO2
HW050X08002U0UL RCO21000
CO2 duct sensor analogue 0–10 V (reprogrammable) CO2DUCT
CO2 duct sensor analogue 0–10 V KCO2
HW050X08002U0UL KCO21000
Air quality sensor - excl. MIO RLQ
RH sensor for room - analogue 0-10 V (0-100 % RH) RFF

Filters

Désignations	Variants
Bag filter for VEX240 – ePM10 60%	FB240M5
Bag filter for VEX240 – ePM1 60%	FB240F7
Panel filter for VEX240 – Coarse 85%	FP240M5
Panel filter for VEX240 – ePM1 55%	FP240F7

Associated services

Commissioning

Rotor drive - stepper motor

Rotary stepper motor - Voltage	230
Rotary stepper motor - Phase current	0,2
Rotary stepper motor - Power consumption	45
Rotary stepper motor - Over-current protection	Indbygget
Rotordrev stepmotor, Control (built in rotation monitor)	Continuously variable from 0 to 10 rpm on the rotor

VEX240 VEX240

General	data
---------	------

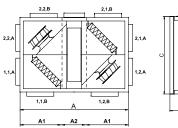
Type of motor	EC
Motor class in accordance with IEC TS 60034-30-2	IE5 (Ultra Premium Efficiency)
Voltage input	1 x 230
Regulation	Variable via motor control (MC)
Control signal with control system	Modbus
Control signal with third party control system	0-10 V DC
Fluid temperature (air)	-40°C+40°C
Ambient temperature range	-30°C+50°C

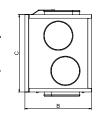
Fan data

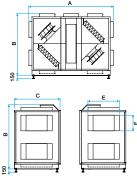
Max. Total efficiency (A-D) (%)	58,1
Ventilation energy class - Average climate	А
Efficiency level requirements	62N (2015)
ECO efficiency level during optimal operating point	76,2N
EC motor	Med motorcontroller (VSD)
Overload protection	Built-in

Dimensional data

A (mm)	1490
B (mm)	860
C (mm)	1155
Ø connection (fresh air or exhaust) (mm)	315
Ø connection (discharge or air supply) (mm)	315
Weight (kg)	260
Weight for transport	200 kg (excl. doors and fan sections)







Airflow data

Minimum airflow	370
Max. airflow ErP (m³/h)	2090
Airflow (m ³ /h)	2286
Max. airflow (m³/h)	2420
Débit minimum (l/s)	100
Débit max (l/s)	670
Débit max ErP	580

Heat recovery data

Max. exchanger output (%)	90
Max. current absorbed (kW)	12,5

VEX240 VEX240

Electrical datas

Frequency (Hz)	50
Max. current consumption SINGLE-PHASE 230 V (A)	12,5
Max. electrical output of unit (kW)	1,8
Voltage (V)	1x230
Unit voltage (V)	230
Maximum current - unit (A)	12,5
Power consumption (kW)	0,674

Regulatory data

Test values as per standard EN 1886	D2, L1, L1, F9, T2, TB3
Ventilation energy class - Average climate	А

Installation

The easily accessible connection box with built-in switch disconnector and control system fuses ensures easy access for connecting and service.



MECHANICAL PERFORMANCE:

According to DS/EN 1886 and certified by Eurovent: > Casing strength: D1 (M) > Airtightness under negative pressure at -400 Pa:

L1 (M)

Airtightness under positive pressure at +700 Pa: L1 (M) > Filter bypass leakage: F9 under negative and positive

pressure

Thermal transmittance: T2 (M)
 Thermal bridging factor: TB3



The cabinets are made from Aluzink AZ185 class C4 and insulated with 50 mm mineral wool. This results in low noise emissions to the external environment/ installation location.

The panel construction minimizes the formation of thermal bridges in the air handling unit.



The motor sections are mounted in vibration dampers, which reduces noise in the ducts and eliminates the need to fit flexible connections between the unit and the duct system.

The motor sections can be pulled out for easier servicing.

The motors are of type EC and are extremely efficient. They comply with the requirements of the Ecodesign Directive.



EXstream performance:

The units are equipped with EXHAUSTO EXstream impellers, one of the leading air fan impellers on the market in terms of low energy consumption and low constitutions of the leading air fan impellers on the market in terms of low energy consumption and low constitutions of the leading air fan impellers on the market in terms of low energy consumption and low constitutions of the leading air fan impellers of the leading air fan impellers on the market in terms of the leading air fan impellers on the market in terms of low energy consumption and low constitutions of the leading air fan impellers on the market in terms of the leading air fan impellers on the market in terms of the leading air fan impellers on the market in terms of the leading air fan impellers on the market in terms of the leading air fan impellers on the market in terms of the leading air fan impellers on the market in terms of the leading air fan impellers on the market in terms of the leading air fan impellers on the market in terms of the leading air fan impellers on the market in terms of the leading air fan impellers on the market in terms of the leading air fan impellers on the market in terms of the leading air fan impellers on the market in terms of the leading air fan impellers on the market in terms of the leading air fan impellers on the market in terms of the leading air fan impellers on the market in terms of the leading air fan impellers on the market in terms of terms sound level.

The fan impeller rpm and the number of vanes have been optimised so that the "vane frequency" is in the 500 Hz band. This means that fewer/smaller silencers are required than normal and it costs less to sound proof at frequencies of 500 Hz than it does with frequencies of 125/250 Hz (the typical range).



The easily accessible connection box with built-in switch disconnector and control system fuses ensures easy access for connecting and service.



The mounting base has feet with an adjustable height.

The base is an accessory for VEX240/250, but standard on the other models, where the unit is assembled at the bottom by using the base, and via trunk fasteners at the top.

10/2024 **EXHAUSTO**

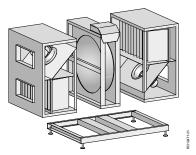
Air handling unit **VEX240 VEX240**





VEX200 series can be supplied with panel filters and bag filters.

Filter class in acc. with EN779: Panel filters: Coarse 85% (M5) or ePM1 55% (F7) Bag filters: ePM10 60% (M5) or bag filters ePM1 60% (F7).




With some projects, limited space means that internal transport of the air handling unit is difficult or impossible. This is why the VEX200 is available as a split version. It means that the air handling unit can be assembled and tested at the factory as normal – just without sealant. The air handling unit can therefore be easily taken apart at the installation site, transported as single sections, assembled, sealed and commissioned.



- > EXact2 control system:
 Constant speed
 Several speeds
 Constant pressure
 0–10 V
 > Configuration and monitoring via:
 Wired remote control
 Option: Web server and BMS communication via Modbus RTU/RS485, BACnet MSTP/BACnet IP protocols
 Option: Web server and BMS communication via a bridge for Modbus TCP/IP or LON protocols

VEX240 VEX240



The aluminium rotary heat exchanger with low pressure drop and a temperature efficiency of 80%. The rotor control comprises a step motor with motor control.

Efficiency: > Rotor with wave height of 1.4 mm - very high efficiency > Rotor with wave height of 1.8 mm - very high

efficiency

Principles of operation



The combination of modern EC motors and the EXHAUSTO motor controller delivers extremely low energy consumption and with the EXstream impeller, a high output is achieved.



An energy label that states the energy class of the air handling unit in relation to defined operating conditions is available via our product calculation programs.

VEX200 is a range energy-friendly air handling units with rotary heat exchangers and EC motors. You can choose between two rotor types, standard and high efficiency.

The many versions of the VEX200 range permit a high level of flexibility in installation and location as you can choose spigot location in the units end, top and bottom. Read more under Variations. The units are delivered with integrated control systems, that are accessed is the connection box on the front of the unit. VEX200 units are delivered either as a complete unit (VEX240-250) or split into sections (VEX260-280).

VEX500 operation

Curve

